## TARRANT COUNTY PUBLIC HEALTH Heat-Related Illnesses and Deaths



MMWR Week 38 (September 17 – 23, 2023)

## **Summary**

- 'Other' was the most observed heat-related illness (HRI) category during the week of September 17

   23, accounting for 56% of HRI cases that week
- The most observed HRI category for the 2023 season so far is 'Other,' accounting for 45% of all HRI cases
- The highest percentages of HRI cases this season are among Males (69%) and adults aged 25-44
  years (36%)
- As of September 23, there have been 47 Ozone Action Days reported in the 2023 season: 39
  days had an ozone category of 'Unhealthy for Sensitive Groups' and eight days had an ozone
  category of 'Unhealthy'
- As of September 23, there have been 19 confirmed heat-related deaths<sup>†</sup> reported in the 2023 surveillance season (May 1 September 23): 11 were Females and eight were Males; 13 were in the 65+ year age group, two were in the 45-64 year age group, and four were in the 25-44 year age group

Figure 1. Daily proportion of ER visits due to HRI with temperature highs and lows, Ozone Action Days, and heat-related deaths, Tarrant County, April 30 – September 23, 2023

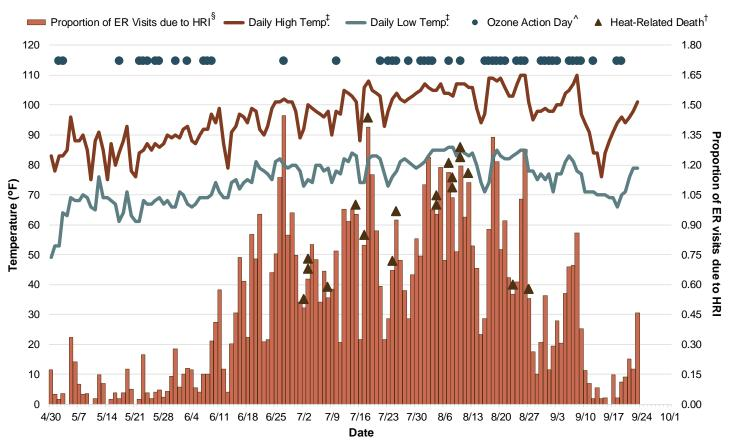


Figure 2. Weekly proportion of HRI by type, Tarrant County, April 30 – September 23, 2023§

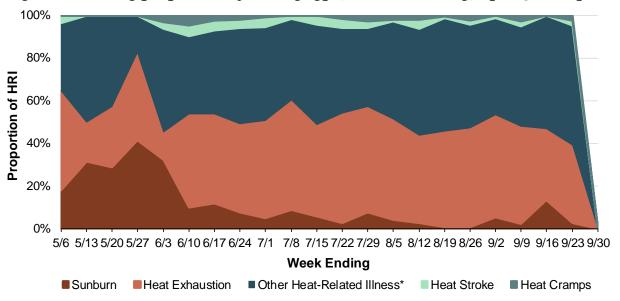
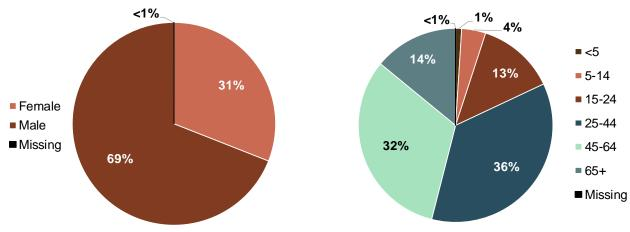


Figure 3. HRI by gender and age group, Tarrant County, April 30 – September 23, 2023§



† Data source: Tarrant County Medical Examiner's Office; data subject to change due to on-going investigations

§ Data source: Syndromic Surveillance (NTXSS ESSENCE 1.22) from 100+ hospitals that voluntarily provide data based on chief complaints and discharge diagnosis of Tarrant County residents admitted to emergency departments in North Central Texas

‡ Data source: National Weather Services; daily temperatures reported from the Dallas-Fort Worth International Airport

^ Data source: AirNow.gov (Texas Commission on Environmental Quality and the EPA); daily ozone data based on the AQI and reported from the Dallas-Fort Worth International Airport; Ozone Action Days occur when the ozone category is Unhealthy for Sensitive Groups, Unhealthy, Very Unhealthy, or Hazardous. These categories are determined by the daily air quality index (AQI)

\* Other HRI includes heat exposure, rash, sickness/illness, stress, and syncope; overheating; and other HRIs not listed in Figure 2

## Populations at greater risk of developing heat-related illnesses:

- Households without air conditioning
- Infants and young children
- People aged 65 years or older
- People who are homeless
- People who are overweight/obese
- People who exercise/play sports outside
- People who have chronic health conditions, especially heart disease or high blood pressure
- People who take certain medications, such as for depression, insomnia, or poor circulation
- People who work outside



[texasready.gov/be-informed/natural-disasters/extreme-heat.html]

[cdc.gov/disasters/extremeheat/index.html]

[epa.gov/natural-disasters/extreme-heat]

[weather.gov/safety/heat]