## TARRANT COUNTY PUBLIC HEALTH Heat-Related Illnesses and Deaths



MMWR Week 29 (July 16 – 22, 2023)

## **Summary**

- Heat Exhaustion was the most observed heat-related illness (HRI) category during the week of July 16 – 22, accounting for 52% of HRI cases that week
- The most observed HRI category for the 2023 season so far is Heat Exhaustion, accounting for 44% of all HRI cases
- The highest percentages of HRI cases this season are among Males (68%) and adults aged 25-44
  years (37%)
- As of July 22, there have been 16 Ozone Action Days reported in the 2023 season. 15 days had
  an ozone category of 'Unhealthy for Sensitive Groups' and one day had an ozone category of
  'Unhealthy'
- As of July 22, there have been four confirmed heat-related deaths<sup>†</sup> reported in the 2023 surveillance season (May 1 July 22). Two were Females and two were Males. Three were in the 65+ year age group and one was in the 25-44 year age group

Figure 1. Daily proportion of ER visits due to HRI with temperature highs and lows and Ozone Action Days, Tarrant County, April 30 – July 22, 2023

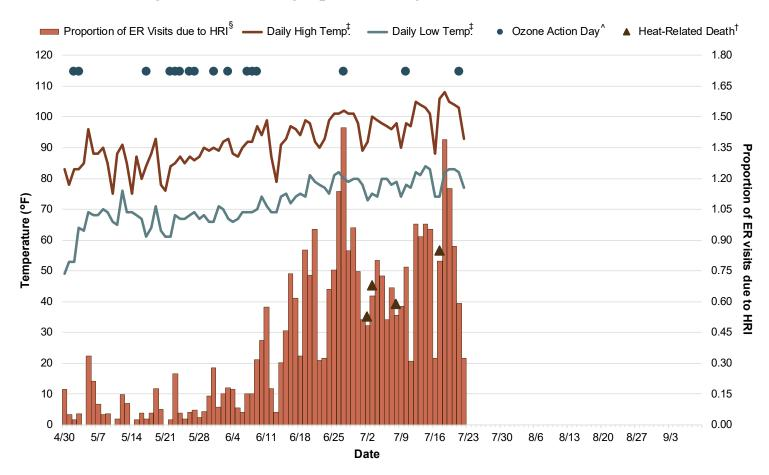


Figure 2. Weekly proportion of HRI by type, Tarrant County, April 30 – July 22, 20238

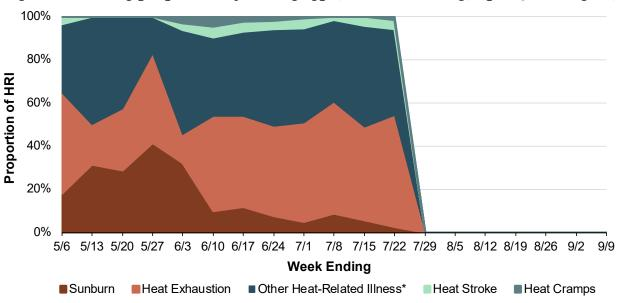
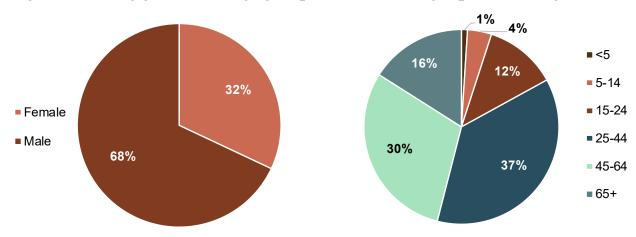


Figure 3. HRI by gender and age group, Tarrant County, April 30 – July 22, 2023<sup>§</sup>



<sup>†</sup> Data source: Tarrant County Medical Examiner's Office; data subject to change due to on-going investigations

## Populations at greater risk of developing heat-related illnesses:

- Households without air conditioning
- Infants and young children
- People aged 65 years or older
- · People who are homeless
- People who are overweight/obese
- People who exercise/play sports outside
- People who have chronic health conditions, especially heart disease or high blood pressure
- People who take certain medications, such as for depression, insomnia, or poor circulation
- People who work outside



health/disease-control---prevention/whei it-s-hot-as-heck.html]

[texasready.gov/be-informed/natural-disasters/extreme-heat.html]

[cdc.gov/disasters/extremeheat/index.html]

[epa.gov/natural-disasters/extreme-heat]

[weather.gov/safety/heat]

<sup>§</sup> Data source: Syndromic Surveillance (NTXSS ESSENCE 1.22) from 100+ hospitals that voluntarily provide data based on chief complaints and discharge diagnosis of Tarrant County residents admitted to emergency departments in North Central Texas

<sup>‡</sup> Data source: National Weather Services; daily temperatures reported from the Dallas-Fort Worth International Airport

<sup>^</sup> Data source: AirNow.gov (Texas Commission on Environmental Quality and the EPA); daily ozone data based on the AQI and reported from the Dallas-Fort Worth International Airport; Ozone Action Days occur when the ozone category is Unhealthy for Sensitive Groups, Unhealthy, Very Unhealthy, or Hazardous. These categories are determined by the daily air quality index (AQI)

<sup>\*</sup> Other HRI includes heat exposure, rash, sickness/illness, stress, and syncope; overheating; and other HRIs not listed in Figure 2