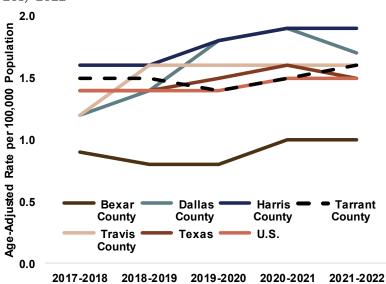
### TARRANT COUNTY PUBLIC HEALTH

# DATA BRIEF



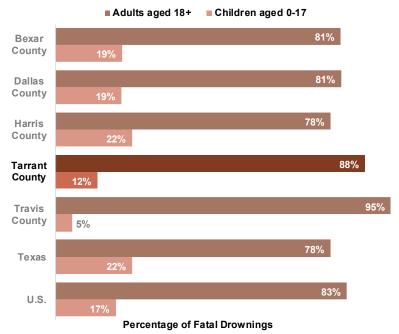
## Drownings in Tarrant County

Figure 1. Drowning mortality rates\* by geographic location, 2017-2022\*\*



From 2017-2022, there were **over 190** fatal drownings among Tarrant County residents There were **no significant changes** in drowning mortality rates in any locations

Figure 2. Proportion of adult and child fatal drownings by geographic location, 2020-2022\*\*



#### **Drowning:**

Respiratory impairment due to submersion or immersion in liquid. Drownings can be fatal or non-fatal (with or without injury).

Drowning injuries include mild to severe damage to the brain and other organs, which may cause long-term disability.

Prior drowning terms, such as wet, dry, silent, near, secondary, active, and passive drowning, are no longer used because they are medically incorrect and can be misleading or confusing.

Signs of drowning, such as difficulty breathing, excessive coughing, and foaming mouth, occur immediately and can last for hours, but do not go away and return later.

<u>Certain factors can make drowning more likely:</u> not being able to swim, ineffective or missing barriers around water, type of water source, lack of close adult supervision, not wearing life jackets, alcohol, and drugs/medication.

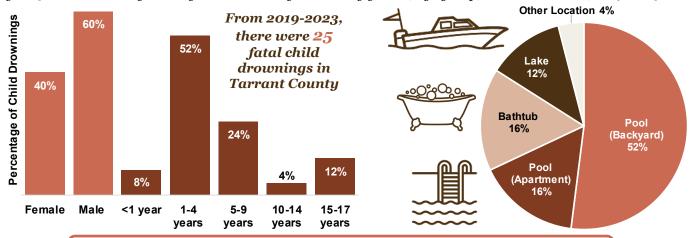


From 2020-2022, the majority of fatal drownings in all locations were among adults

Among Tarrant County residents, fatal drownings were significantly higher among males and the majority were unintentional (accidents)

<sup>\*</sup> Two-year rolling rates provided due to small numbers and unstable rates for individual years; \*\* 2022 data are provisional and subject to change; All significant differences detected at the 95% confidence level; Data sources: American Academy of Pediatrics, Centers for Disease Control and Prevention, Water Safety USA, World Health Organization; Data Brief provided by: Office of Data and Informatics

Figure 3. Fatal drownings among Tarrant County children by gender, age group, and water source, 2019-2023



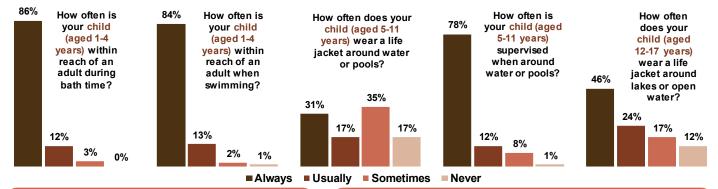
From 2019-2023, the majority of fatal child drownings in Tarrant County occurred in pools and were among males and children aged 1-4 years



#### **Drowning Prevention: All Water Sources**

- <u>Undistracted adult</u> supervision at all times
- Family CPR training
- Family swimming lessons

Figure 4. Community-wide Children's Health Assessment and Planning Survey (CCHAPS) by Cook Children's Health Care System, Tarrant County parents with children aged 1-17 years, 2023



Cook Children's Health Care System in Fort Worth saw 243 non-fatal and 22 fatal drownings from 2020 to 2023

From 2018-2022, drowning was the leading cause of unintentional injury death among
Tarrant County children aged 1-4 years

#### **Drowning Prevention and Water Safety Resources**

Boating Safety

[nsc.org/community-safety/safety-topics/seasonal-safety/summer-safety/boating]

Cook Children's: Lifeguard Your Child Campaign [lifeguardyourchild.org]

Cook Children's: Water Safety Club

[cookchildrens.org/health-resources/safety/water-safety-club/]

Drowning Prevention

[cdc.gov/drowning/index.html]

Fort Worth Drowning Prevention Coalition [fwdpc.org]

List of swim lesson providers in Tarrant County:

[lifeguardyourchild.org/siteassets/documents/resources/safekids-swim-lesson-providers.pdf]

Red Cross Water Safety

[redcross.org/get-help/how-to-prepare-for-emergencies/types-of-emergencies/water-safety.html]

Water Safety for Kids

[getparentingtips.com/toddlers/safety/water-safety-for-kids/]

Water Safety Social Media Toolkit

[dfps.texas.gov/Prevention\_and\_Early\_Intervention/Grantees/social\_media\_toolkits/water\_safety.asp]

Check your local Red Cross and YMCA for CPR classes!